Test&Measurement





Multi task touch module One OTDR

AQ7280 Series Optical Time Domain Reflectometer



Bulletin AQ7280-01EN

In 2002, Yokogawa became a leading supplier of optical test and measurement solutions following the acquisition of Ando Electric. Today, with over 35 years of experience in optoelectronic technology and real world lab and field testing, Yokogawa is justifiably qualified to deliver field test equipment solutions with the world renowned quality and exceptional performance expected from an industry pioneer.

Responding to the growing needs for reliable and ease-of-use field test instruments for installation and maintenance of fiber optic networks, Yokogawa AQ7280 Optical Time Domain Reflectometer (OTDR) is designed to empower field technicians to make fast and precise measurements with confidence.

The AQ7280 satisfies a broad range of test and measurement needs in analyzing optical networks from access to core.

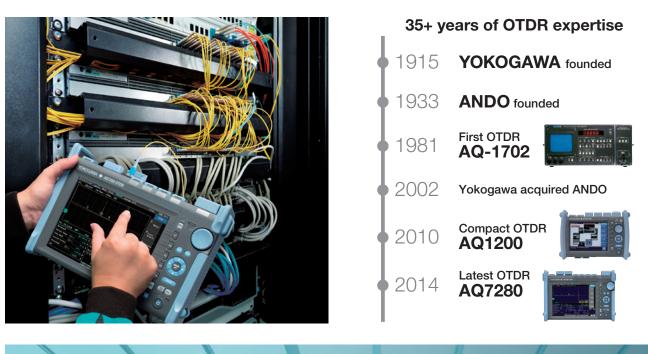
The AQ7280 OTDR delivers:

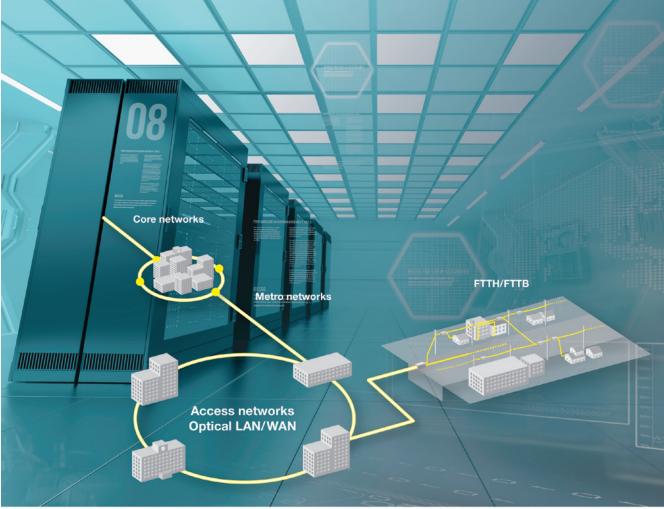
RELIABILITY – Robust design for operating under harsh field conditions. Proven operating system assuring stability, prompt response, and superior protection against software virus attacks.

EASE-OF-USE – Dual operation mode by multitouch touchscreen and hard-key buttons. Fully automatic measurement and easy-to-read analysis reports through new software applications.

SPEED – Lightning startup time. Multi-tasking operation to enhance productivity. Immediate reporting via wireless connectivity.

Yokogawa 🔶





Fast, Friendly Functionality... all at your Fingertips!

Multi-tasking Enhancing productivity

Managed by a highly efficient operating system, multiple functions can work simultaneously.

Now, users can perform OTDR measurements on a particular fiber core while simultaneously checking the power level and connector surface quality on others.



Dual-operation Mode

Touch screen and hard-key buttons

Tap, swipe, pinch or press. Choose between the high resolution 8.4-inch multi-touch capacitive touchscreen or the robust hard-key buttons in any combination desired. OTDR operations have never been easier!



Lightning Startup Time Under 10 seconds!



Thanks to the latest high speed hardware and a highly efficient operating system, the AQ7280 starts up from completely OFF to measurement ready in seconds. It's always ready when you are!

Smart Mapper

Single button measurement. Comprehensive network characterization. Easy to read report

Measurement acquisitions with multiple pulse widths and smart-algorithm enable users to detect and comprehensively characterize network events by pressing one single button.

Simple, icon-based map view for easy interpretation of network events. Immediate PASS/FAIL judgment based on user-defined thresholds.

Easily toggled trace view for manual supplementary analysis.

(Available when /SMP option is selected.)



Multi-Fiber Measurement

Database view. Organized. Quick preview of network characteristics

OTDR-based application in a database view. Guiding users in tracking multi fibers measurements in sequence.

OTDR trace, power level and connector surface image of a particular fiber core are organized as one group. With PASS/FAIL judgment, fiber core performance is easily characterized.

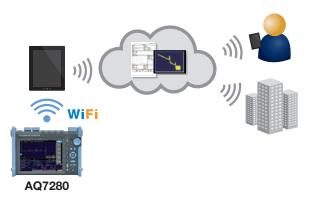


Wireless Connectivity Remote control. Remote data transfer

5

Control the OTDR remotely using Windows[™] operating system devices via wireless router connection technology. Transfer measurements results from the OTDR to Windows[™] operating system devices via FlashAir^{™*} technology. Send the results/reports by email/file transfer software for immediate reporting. OTDR Data Transporter, a smartphone application for AQ7280, makes the file transfer easier.

*This feature may not be available due to the discontinuation of FlashAir™.



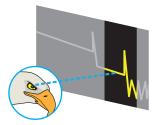
Eagle Eye

Hunt down your breakpoint precisely and promptly

Enabling highest possible sampling resolution in a long distance measurement range, distance offset error is reduced.

With a relatively small distance offset error, users are able to pinpoint the actual break location in high distance accuracy.

Faster location identification, faster repair time.



15 Hours Battery Operation

Just keeps on going



Imagine working an entire work shift at your remote work site without worrying about running out of battery power. The AQ7280's powerful Li-Ion battery will last for an amazing

15 hours under the Telcordia standard conditions and 10 hours even with the laser continuously turned on!

Modularity Full range of selections

12 OTDR units ranging from single mode to multi mode, from low dynamic range to ultra-high dynamic range, and 2 wavelengths to 4 wavelengths.

Selection of power sensor, light source, visible light source and fiber inspection probe for instrument's customization based on users' needs.



Connector Quality Assurance Zoomed in, checked out, all fixed up

Using high-performance Lightel[™] fiber inspection probe^{*1}, fiber connector surface is visualized for inspection of scratches and dirt. Reducing 90% of fiber cable problem.

Fiber Surface Test function*² automatically analyzes scratches and dirt and makes PASS/FAIL judgment based on IEC61300-3-35 compatible or arbitrary decision criteria.

*1 Recommended probe: DI-1000-B2/DI-2000-B2

*2 Available when /FST option and a recommended probe are selected.



Result screen of Fiber Surface Test

Valuable functions for easily troubleshooting network issues

PDF Reporting

Built-in post-processing software for generating OTDR reports in PDF format. Flexible configuration of report template to meet users' report requirements. Using AQ7280 Wireless Connectivity, the PDF reports can be transferred through internet for immediate reporting.

Li	nk Report
Al Minister Land Nith 198 Tangen San Altan 198 San Farr Ro 498 Farr Ro 498 Farr Ro 498 San B 205 San San Nation Into	Protocol Loc Di Anari Terretari Loc Di Anaria Geneti Da Fili Anaria Darret Da Filio Anaria Natro Barri Mari Natro Barri Maria Natro Barri Maria Natro Barri Maria Natro Barri Maria Natro Barri Maria
4 Janese 1 1006 Us 4 Forease 1 1006 Us 6 Forease 4 408 46 for 8 46 108 45 46 ref forease 4 46 ref	The hear The hear All All All All All All All All All Al
	10 00 00 00 00 00 00 00 00 00 00 00 00 0
Personal and a second s	B 100 100 400

Intermittent Connection Monitoring

Under cold weather conditions, fiber network connectivity can be interrupted intermittently due to bending/loose connections events.

Identifying such intermittent interruption requires periodic monitoring and advanced analysis algorithm.

The OTDR Schedule Measurement function is useful to monitor a particular fiber core based on user-defined measurement period and interval.

Measurement results are compared with a reference trace and analyzed for any discrepancies. Based on user-defined loss threshold, discrepancy at a particular distance is identified and the occurrence time is recorded. (Available when /MNT option is selected.)



Macro Bending Detector

Thanks to the OTDR advanced analysis function and macro bend characteristic, users can immediately identify and locate macro bend events along fiber network. Multi-wavelengths traces are acquired on same fiber, compared and analyzed automatically in a single-button operation.

When loss difference of a same location event at different wavelengths is more than user's defined threshold, the macro bend is detected!



Fault Locator

OTDR-based application for simply identifying fiber break location.

Adaptive, smart-algorithm based on selected network architectures, such as point-to-point or PON network topology.

Simple view of distance information for easy interpretation. Easily toggled trace view for additional detail analysis.



7 PON Optimized

Excellent hardware performance and advanced analysis algorithm, enables the AQ7280^{*} to accurately characterize Passive Optical Network (PON) through high-port-count splitters (up to 1 \times 128).

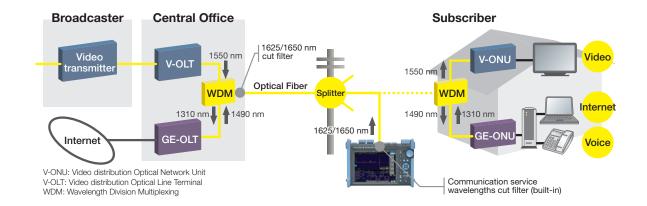
PON mode assists beginner/expert users in simply configuring OTDR measurement settings based on PON topology information for optimal results. Short event dead zone and high sampling resolution enable users to detect near-end location of connectors that are as close as 0.5 meters (<20 inches).

With the built-in optical cut filter and dedicated measurement port, the AQ7283F module is capable to measure live PON for maintenance purpose.

*Available in selected AQ7280 modules.







Multi-language Support



Wide selection of display languages to assist users in operating the AQ7280 in their native language.

Available languages including but not limited to Chinese, Czech, Dutch, English, Finnish, French, German, Italian, Norwegian, Polish, Portuguese, Spanish, Swedish, and Turkish.

Invaluable options supporting installation and maintenance works

Optical Power Meter & Checker



Measures and displays optical power of a light source as an absolute/relative value for testing transmitter/ network performance. Measurement results can be saved for reference purpose. Invaluable test instrument during installation and maintenance. Calibrated and selectable wavelength setting. Single-mode and Multi-mode measurement ready. Continuous wave and modulated wave detection capability. Two selections of optical power sensor are available, which are optical power meter and optical power checker (Integrated optical power meter)*, different on the specs and functions.

*Available in selected OTDR units as an option.

Optical Light Source*



Outputs a stable, continuous wave of light for measuring end-to-end attenuation accurately when paired with Optical Power Sensor. Modulated light function at 270 Hz/1 kHz/2 kHz is also available for fiber identification or continuity check purpose on a live fiber network. *Available in selected OTDR units as an option.

Visible Light Source



Visible, continuous/modulated red light laser. Invaluable test instrument for checking continuity of patchcords, launch fibers, or short fiber trunks. Breaks and bendings in fiber can be identified visually as the visible light exits the fiber on such fault events.

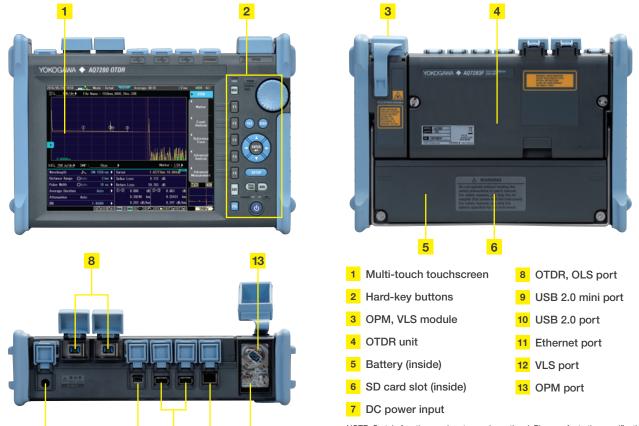
AQ7933 Emulation Software

Software to display and analyze the trace data measured on an OTDR. It can also create and output reports of analysis results on a PC. Equipped with the remote controller and file transfer applications, this is a more powerful tool to assist your work.



Design and Selection Guide





NOTE: Certain functions and ports may be optional. Please refer to the specifications section for details.

	Newslern		Dynamic range (dB)						Test application			Fiber network					
OTDR	Number of	SM	SM	SM	SM	SM	SM	MM	MM		Mainte	enance					мм
unit	wavelength	1310 (nm)	1383 (nm)	1490 (nm)	1550 (nm)	1625 (nm)	1650 (nm)	850 (nm)	1300 (nm)	Installation	Dark Live	Live	Core	Metro	Access	PON	fiber
AQ7282A	2	38			36					•	٠				٠	•	
AQ7283A	2	42			40					•	•			٠	٠	•	
AQ7284A	2	46			45					•	•		•	٠	٠		
AQ7285A	2	50			50					•	•		•	•	•		
AQ7283E	3	42			40	40*1				•	•	٠		٠	•	•	
AQ7283F	3	42			40		40*1			•	•	•		•	•	•	
AQ7283H	3	42			40	39				•	•	O*2		•	•	•	
AQ7284H	3	46			45	44				•	•	O*2	•	•	•		
AQ7282G	3	38		36	36					•	٠				٠	•	
AQ7283K	4	42		38	40	40				•	•	O*2		٠	٠	•	
AQ7283J	4	42	39		40	40				•	•	O*2		•	•	•	
AQ7282M	2							25	27	•	•						•

*1 Port2, Built-in filter *2 Using an external filter

7

9

10

11

12

Specifications

AQ7280 OTDR Mainframe

Items		Specifications					
Display*1		8.4-inch color TFT LCD (Resolution: 800 × 600, Multi-touch capacitive touchscreen)					
Electrical interface	Э	Unit interface × 1, Module interface × 1, USB 2.0 × 3 (TYPE A × 2, TYPE B (mini) × 1) ² , Ethernet (10/100BASE-T, Option) × 1, SD card slot × 1					
Remote control		USB TYPE B (mini), Ethernet (TCP/IP)					
Data storage	Storage	Internal storage: ≥1000 waveforms, External storage: USB memory, SD card					
	File format	Write: SOR, CSV, SET, BMP, JPG, CFG, PDF, Read: SOR, SET					
Dimensions		Approx. 287 mm (W) \times 210 mm (H) \times 80 mm (D) (excluding projections)					
Weight		Approx. 2.2 kg (including internal battery and protectors, excluding OTDR unit and options)					
OTDR functions	Minimum readout resolution	Horizontal axis: 1 cm, Vertical axis: 0.001 dB					
	Group refractive index	1.30000 to 1.79999 (in 0.00001 steps)					
	Distance unit	km, mile, kf					
	Measurement	Distance, Loss, Return loss, and Return loss between two arbitrary points					
	Analysis	Multi Trace Analysis, Two-Way Trace Analysis, Difference Trace Analysis, Section Analysis, Macro Bending Analysis					
	Other functions	Multi Fiber Project, Fault Locator, Work Completion Notice, File report, Auto event search, Pass/Fail judgment, Schedule Measurement (Option), Smart Mapper (Option)					

*1 The LCD may contain some pixels that are always ON or OFF (0.002% or fewer of all displayed pixels including RGB), but this is not indicative of a general malfunction.
*2 USB TYPE A is for external memory, external printer, and fiber inspection probe. USB TYPE B (mini) is for remote control and internal storage access with a PC.

OTDR units

Items	Specifications							
Model	AQ7282A	AQ7283A	AQ7284A	AQ7285A	AQ7283E	AQ7283F		
Wavelength (nm)	1310 ±25/1550 ±25	5	,	1		1310 ±25/1550 ±25, 1650 ±5 ⁻⁶ ±10 ⁻⁷		
Number of optical port	1				2 (Port 2: 1625 nm with filter)	2 (Port 2: 1650 nm with filter)		
Applicable fiber	SM (ITU-T G.652)							
Distance range (km)	0.2, 0.5, 1, 2, 5, 10,	20, 30, 50, 100, 200, 300, 4	400, 512					
Pulse width (ns)	3, 10, 20, 30, 50, 10	, 10, 20, 30, 50, 100, 200, 300, 500, 1000, 2000, 5000, 10000, 20000						
Event dead zone ⁻³ (m)	0.6			0.5	0.6			
Attenuation dead zone ⁺⁴ (m)	3.5/4				3.5/4, 4			
Dynamic range*5 (dB)	38/36	42/40	46/45	50/50	42/40, 40			
Optical connector	Universal Adapter S	C, FC, LC, and SC Angled-P	°C					
Laser class	Class 1M or Class 1		Class 1M or Class 1 (1	1550 nm), Class 3R (1310 nm)	Class 1M or Class 1			
Maximum optical pulse output power	-		1			≤+15 dBm (1650 nm)		
Items	Specifications							
Model	AQ7283H	AQ7284H	AQ7282G	AQ7283K	AQ7283J	AQ7282M		
VA/accelate adda (acce)	1010 05/1550 05	11005 05	1010 05/1400 115/	1010 05/1100 05/	1010 05/1000 0/	050 00/4000 00		

Wavelength (nm)	1310 ±25/1550 ±25	/1625 ±25	1310 ±25/1490 ±15/ 1550 ±25	1310 ±25/1490 ±25/ 1550 ±25/1625 ±25	1310 ±25/1383 ±2/ 1550 ±25/1625 ±25	850 ±30/1300 ±30			
Number of optical port	1								
Applicable fiber	SM (ITU-T G.652)					GI (50/125 μm), GI (62.5/125 μm)			
Distance range (km)	0.2, 0.5, 1, 2, 5, 10,	0.5, 1, 2, 5, 10, 20, 30, 50, 100, 200, 300, 400, 512 0.2, 0.5, 1, 2, 5, 10, 20, 30, 50, 100, 200, 300, 400, 512							
Pulse width (ns)	3, 10, 20, 30, 50, 10	10, 20, 30, 50, 100, 200, 300, 500, 1000, 2000, 5000, 10000, 20000 3, 10, 20, 30, 50, 100, 2000 300, 500, 1000, 2000 ⁹ , 5000 ⁹							
Event dead zone ^{*3} (m)	0.6					0.6*10			
Attenuation dead zone ^{*4} (m)	3.5/4/4		3.5/4/4	3.5/4/4/4		4/5*10			
Dynamic range ^{*5} (dB)	42/40/39	46/45/44	38/36/36	42/38/40/40	42/39/40/40	25/27*11			
Optical connector	Universal Adapter S0	Universal Adapter SC, FC, LC, and SC Angled-PC							
Laser class	Class 1M or Class 1	Class 1M or Class 1 (1550/1625 nm), Class 3R (1310 nm)	Class 1M or Class 1	Class 1M or Class 1 (1490/1550/1625 nm), Class 3R (1310 nm)	Class 1M or Class 1 (1383/1550/1625 nm), Class 3R (1310 nm)	Class 1M or Class 1 (1300 nm), Class 3R (850 nm)			
Maximum optical pulse output power	-								

For all OTDR units

Items	Specifications					
Sampling resolution	Min. 2 cm					
Number of sampling points	ax. 256000					
Distance measurement accuracy	(0.75 m + Measurement distance x 2 x 10 ⁻⁵ + Sampling resolution)					
Loss measurement accuracy*8	±0.03 dB/dB					
Return loss measurement accuracy	±2 dB					
Dimensions	Approx. 211 mm (W) × 110 mm (H) × 32 mm (D) (excluding projections)					
Weight	Approx. 420 g					
3 Pulse width: 3 ns, Return loss: ≥55 dB, Group	refractive index: 1.5, at 1.5 dB below the unsaturated *6 At 20 dB below the spectral peak of pulsed optical output, at 23°C, after warm-up of 30 minutes					

*2 Pulse width: 3 ns, Neturn loss: ≥55 dB, Group refractive index: 1.5, at 1.5 dB below the unsaturated peak level, Typical
*4 Pulse width: 10 ns, Return loss: ≥55 dB, Group refractive index: 1.5, at a point where the backscatter level is within ±0.5 dB of the normal level, Typical
5 Pulse width: 2000 ns, Measurement time: 3 minutes, SNR=1, Typical, Decrease by 0.5 dB with an angled-PC connector, Decrease by 0.5 dB with /SLS option for AQ7284A, AQ7285A and AQ7284H.

¹⁶ At 20 dB below the spectral peak of pulsed optical output, at 23°C, after warm-up of 30 minutes ¹⁷ At 60 dB below the spectral peak of pulsed optical output, at 23°C, after warm-up of 30 minutes ¹⁸ For a loss 1 dB or less, the accuracy is ±0.05 dB. ¹⁹ 1300 nm only ¹⁰ Return loss condition changes to ≥40 dB. ¹¹ Pulse width: 500 ns (850 nm)/1000 ns (1300 nm), Measurement time: 3 minutes, SNR=1, GI (50/125 μm), Typical

10



Optional functions for OTDR units

Items		Specifications								
Model /		AQ7282A	AQ7283A	AQ7284A	AQ7285A	AQ7283E	AQ7283F	AQ7283H		
Power Checker	Wavelength setting	1310/1490/1								
(Integrated	Power range ^{*12}	-50 to -5 dB	-50 to -5 dBm							
optical power meter) (/PC)	Measurement accuracy ^{*13}	±0.5 dB	±0.5 dB							
meter) (/FC)	Optical input port	OTDR port				OTDR port ^{*15}		OTDR port		
Stabilized Light Source	Wavelength (nm)	1310 ±25/15	50 ±25			1310 ±25/1550 ±25, 1625 ±10	1310 ±25/1550 ±25, 1650 ±5 ⁻¹⁶ ±10 ⁻¹⁷	1310 ±25/1550 ±25/ 1625 ±25		
(/SLS)	Optical output power	–3 dBm ±1 d	В							
	Output power stability ^{*14} (dB)	±0.05/±0.05, ±0.15						±0.05/±0.05/±0.15		
	Modulation mode	CW, 270 Hz,								
	Optical output port	OTDR port								
	Laser class	Class 1M or Class 1								
Items		Specifications								
Model		AQ7284H		AQ7282G		AQ7283K	AQ7283J	AQ7282M		
Power Checker	Wavelength setting	1310/1490/1550/1625/1650 nm						-		
(/PC)	Power range ^{*12}	–50 to –5 dB	m					-		
	Measurement accuracy ^{*13}	±0.5 dB						-		
	Optical input port	OTDR port						-		
Stabilized Light Source	Wavelength (nm)	1310 ±25/15 1625 ±25	50 ±25/	1310 ±25/14 1550 ±25	90 ±15/	1310 ±25/1490 ±25/ 1550 ±25/1625 ±25	1310 ±25/-/ 1550 ±25/1625 ±25	850 ±30/1300 ±30		
(/SLS)	Optical output power	-3 dBm ±1 d	3	·				≥–20 dBm		
	Output power stability ^{*14} (dB)	±0.05/±0.05/	±0.15	±0.05/±0.15	/±0.05	±0.05/±0.15/±0.05/±0.15	±0.05/-/±0.05/±0.15	±0.15/±0.15		
	Modulation mode	CW, 270 Hz, 1 kHz, 2 kHz						CW, 270 Hz		
	Optical output port	OTDR port								
	Laser class	Class 1M or 0	Class 1					Class 3R/Class 1M c Class 1		

Power Checker (/PC) is not available for AQ7282M, and Stabilized Light Source (/SLS) is not available for the wavelength 1383 nm of AQ7283J. *12 CW, Safe maximum input power: 0 dBm (1 mW) *13 CW, 1310 nm, -10 dBm, SM (ITU-T G.652) *15 Not applicable to Port2 *15 Not applicable to Port2 *17 At 60 dB below the spectral peak of pulsed optical output, at 23°C, after warm-up of 30 minutes

OPM/VLS modules

11

Items	ems		Specifications						
Model			AQ2780 OPM			AQ2781V High Power OPM & VLS	AQ4780 VLS		
Optical Power Meter	Wavelength set	ting	Simple mode: 850/1300/ CWDM mode: 1270 to 1	(1310/1490/1550/1625/1650 ni 610 nm (20 nm steps)	m, Detail mode: 800 to 1700 nr	n (1 nm steps),	-		
(OPM)	Power range	CW	+10 to -70 dBm	+27 to -50 dBm*18	+10 to -70 dBm	+27 to -50 dBm ^{*18}	-		
	_	CHOP	+7 to -70 dBm	+24 to -50 dBm*18	+7 to –70 dBm	+24 to -50 dBm ^{*18}	-		
	Noise level ^{*19}		0.5 nW (–63 dBm)	50 nW (–43 dBm)	0.5 nW (–63 dBm)	50 nW (–43 dBm)	-		
	Applicable fiber		SM (ITU-T G.652), GI (50	/125 µm)			-		
	Uncertainty ^{*20}		±5%				-		
	Readout resolu	tion	0.01 dB				-		
	Level unit		Absolute: dBm, mW, µW, nW, Relative: dB						
	Modulation mo	de	CW, 270 Hz, 1 kHz, 2 kHz						
	Averaging		1, 10, 50, 100 times						
	Data save		100 data per file (up to 10	100 data per file (up to 1000 files)					
	Data logging		Logging intervals: 0.5, 1, 2, 5, 10 sec., Number of data: 10 to 1000 data						
	Optical connec	tor	Universal Adapter: SC, FC, Ferrule Adapter:						
/isible Light	Wavelength		-		650 ±20 nm	650 ±20 nm			
Source	Optical output	oower	-	— ≥–3 dBm (Peak)					
VLS)	Modulation mo	de	-		CW, CHOP (Approx. 2 H	CW, CHOP (Approx. 2 Hz)			
	Optical connec	tor	-		2.5 mm ferrule type	2.5 mm ferrule type			
	Laser class		- Class 3R						
Dimensions	÷		Approx. 47 mm (W) × 87 mm (H) × 29 mm (D) (excluding projections)						
Weight			Approx. 140 g	Approx. 140 g					

*18 1300 to 1600 nm *19 1310 nm *20 Input power: 100 µW (-10 dBm), CW, 1310 ±2 nm, Spectral width: <10 nm, SM (ITU-T G.652), FC/PC, Wavelength setting: Measured wavelength ±0.5 nm, excluding a secular change of equipment (add 1% one year after calibration)

General specifications

Items		Specifications						
Environmental	Operating temperature	-10 to 50°C (0 to 40°C when AC adapter is being used. 0 to 35°C when the battery is be charged)						
conditions	Storage temperature	-20 to 60°C						
	Humidity	0 to 90% RH (20 to 90% with 739874 AC adapter, non-condensing)						
	Altitude	4000 m						
Power requirem	ients	100 to 240VAC, 50/60Hz (AC adapter)						
Battery	Туре	Lithium-ion						
	Operating time ^{*21}	15 hours (Telcordia GR-196-CORE Issue2 2010), 10 hours ²² (Continuous measurement)						
	Recharge time ^{*21}	6 hours						
EMC*23	Emission	EN 61326-1 Class A, EN 55011 Class A Group1						
	Immunity	EN 61326-1 Table2						
Safety*23		EN 61010-1						
	Laser	EN60825-1: 2014 Class 1 ¹²⁵ , IEC60825-1: 2007, GB7247.1-2012 Class 1M ¹²⁶ /EN60825-1: 2014, IEC60825-1: 2007, GB7247.1-2012 Class 3R ^{24,27} , FDA 21CFR1040.10 ¹²⁸						
*21 Typical *22 Power save mo *25 CLASS 1	de, without an option module *26 CLASS 1	*23 AQ7280 OTDR mainframe together with an OTDR unit and an OPM&VLS module. *24 1310 nm of AQ7284A, AQ7285A, AQ7284H and AQ7283K OTDR units, 850 nm of AQ7282M OTDR unit, and the visible light sources V *28 210FR1040.10						
CLASS 1 LASE (EN 60025-1:201	R PRODUCT 4) Revise i Laster A CASE IN LAST LISEN I LA							

Note. All specifications are valid at 23°C±2°C, unless otherwise specified.

Models and suffix codes

OTDR Mainframe

AQ7280 AQ7280 OTDR Mai Language -HJ Japanese/English -HE English (Multi langu -HM Chinese -HC Chinese/English	nframe
-HE English (Multi langu -HM Chinese	
-HM Chinese	
	iage)
-HC Chinese/English	
-HK Korean/English	
-HR Russian/English	
Options /FST Fiber Surface Test f	function
/MNT Monitoring function	1
/SMP Smart Mapper func	tion
/LAN Ethernet	
/SB Shoulder Belt	

Standard accessories; Battery pack, hand belt, user's manual (CD-ROM), operation guide

AC adapter (Not included in AQ7280. Please order separately.)

Models	Suffix codes	Descriptions
739874		AC Adapter ⁻¹
Power cord	-D	UL/CSA standard, 125 V
	-F	VDE standard, 250 V
	-H	Chinese standard, 250 V
	-N	Brazilian standard, 250 V
	-P	Korean standard, 250 V
	-Q	BS/Singaporean standard, 250 V
	-R	Australian standard, 250 V
	-T	Taiwanese standard, 125 V
	-A	Argentine standard, 250 V

*1 For outside the countries that require CE marking.

OTDR units

Models	Suffix cod	les	Descriptions
AQ7282A			2WL 1310/1550 nm 38/36 dB
AQ7283A			2WL 1310/1550 nm 42/40 dB
AQ7284A			2WL 1310/1550 nm 46/45 dB
AQ7285A			2WL 1310/1550 nm 50/50 dB
AQ7283E			3WL 1310/1550,1625 nm 42/40, 40 dB ⁻⁴
AQ7283F			3WL 1310/1550,1650 nm 42/40, 40 dB ⁻⁴
AQ7283H			3WL 1310/1550/1625 nm 42/40/39 dB
AQ7284H			3WL 1310/1550/1625 nm 46/45/44 dB
AQ7282G			3WL 1310/1490/1550 nm 38/36/36 dB
AQ7283K			4WL 1310/1490/1550/1625 nm 42/38/40/40 dB
AQ7283J			4WL 1310/1383/1550/1625 nm 42/39/40/40 dB
AQ7282M			2WL 850/1300 nm (MM) 25/27 dB
Optical connector	-USC		Universal Adapter (SC)
	-UFC		Universal Adapter (FC)
	-ULC		Universal Adapter (LC)
	-ASC		Universal Adapter (SC Angled-PC) ^{*1}
	-NUA		No universal adapter
Options	/PC		Power Checker*1*2
		/SLS	Stabilized Light Source ³

*1 Not applicable to AQ7282M *2 Not applicable to the Port2 of AQ7283E and AQ7283F

*3 Not applicable to the wavelength 1383 nm of AQ7283J. *4 The port for 1650 nm or 1625 nm is equipped with a built-in filter.

This is a Class A instrument based on Emission standards EN61326-1 and EN55011, and is designed for an

industrial environment. Operation of this equipment in a residential area may cause radio interference, in which case users will be responsible for any interference which they cause.

NOTICE

• Before operating the product, read the user's manual thoroughly for proper and safe operation.

YOKOGAWA

YOKOGAWA TEST & MEASUREMENT CORPORATION

Global Sales Dept. /Phone: +81-42-690-8810 E-mail: tm@cs.jp.yokogawa.com Facsimile: +81-42-690-8826

YOKOGAWA CORPORATION OF AMERICA

YOKOGAWA EUROPE B.V. YOKOGAWA TEST & MEASUREMENT (SHANGHAI) CO., LTD. Phone: +86-21-6239-6363 E-mail: tmi@cs.cn.yokogawa.com YOKOGAWA ELECTRIC KOREA CO., LTD. YOKOGAWA ENGINEERING ASIA PTE. LTD. YOKOGAWA INDIA LTD. YOKOGAWA ELECTRIC CIS LTD. YOKOGAWA AMERICA DO SUL LTDA. YOKOGAWA MIDDLE EAST & AFRICA B.S.C(c)

E-mail: tmi@us.yokogawa.com Phone: +1-800-888-6400 Phone: +31-88-4641429 Phone: +82-2-2628-3810 Phone: +65-6241-9933 Phone: +91-80-4158-6396 E-mail: tmi@in.yokogawa.com Phone: +7-495-737-7868 Phone: +55-11-3513-1300 Phone: +973-17-358100

OPM/VLS modules

Models	Suffix codes	Descriptions		
AQ2780		OPM Module		
AQ2781		High Power OPM Module		
AQ2780V		OPM & VLS Module		
AQ2781V		High Power OPM & VLS Module		
Optical connector	-SCC	Universal Adapter (SC)		
	-FCC	Universal Adapter (FC)		
	-LMC	Ferrule Adapter (\$1.25)		
Models	Suffix codes	Descriptions		
AQ4780		VLS Module		

Accessories (Sold separately)

Names	Models	Descriptions			
Soft Carring Case	739860				
Battery Pack	739883				
Universal Adapter (SC)	SU2005A-SCC	for OTDR unit (Shared by -USC & -ASC)			
Universal Adapter (FC)	SU2005A-FCC	for OTDR unit			
Universal Adapter (LC)	SU2005A-LCC	for OTDR unit			
Universal Adapter (SC)	735480-SCC	for OPM module			
Universal Adapter (FC)	735480-FCC	for OPM module			
Ferrule Adapter (\01.25)	735481-LMC	for OPM module			
Ferrule Adapter (\$2.5)	735481-SFC	for OPM module			
Shoulder Belt	B8070CY				





735480-FCC, 735480-SCC, 735481-LMC

SU2005A-FCC, SU2005A-SCC, SU2005A-LCC

Application software

Models	Suffix codes	Descriptions
AQ7933		AQ7933 Emulation Software
	-SP01	Download version (1-license)
	-SC01	Package version (1-license with CD)
735071		AQ7940 Optical Fiber Monitoring Software (Ver. 5.01 or later)
	-HE	English/Japanese
735050		Additional option license for AQ7280
	-FST	Fiber Surface Test function
	-MNT	Monitoring function
	-SMP	Smart Mapper function

Notice

Before operating the product, read the user's manual thoroughly for proper and safe operation

Denote operating the product, rate the user's manual information proper and safe operation.
 Any company names and product names mentioned in this document are trade names, trademarks or registered trademarks of their respective companies.
 "Typical" or "Typ." in this document means "Typical value", which is for reference, not guaranteed specification.
 Three-year warranty is for the OTDR mainframe, OTDR units, and OPM/VLS modules.

Microsoft, MS, and Windows are registered trademarks or trademarks of Microsoft Corporation in the US and other countries. Other company names and product names appearing in this document are the registered trademarks of their respective companies.

Yokogawa's Approach to Preserving the Global Environment Yokogawa's electrical products are developed and produced in facilities that have

- received ISO14001 approval. • In order to protect the global environment, Yokogawa's electrical products are
- designed in accordance with Yokogawa's Environmentally Friendy Product Design Guidelines and Product Design Assessment Criteria.

https://tmi.yokogawa.com/

YMI-KS-MI-SE08

The contents are as of June 2021. Subject to change without notice. Copyright © 2014, Yokogawa Test & Measurement Corporation [Ed: 08/b] Printed in Japan, 106(KP)

E-mail: tmi@nl.yokogawa.com Facsimile: +86-21-6880-4987 E-mail: TMI@kr.yokogawa.com Facsimile: +82-2-2628-3899 E-mail: TMI@sg.yokogawa.com Facsimile: +65-6241-9919 Facsimile: +91-80-2852-1442 E-mail: info@ru.yokogawa.com Facsimile: +7-495-737-7869 E-mail: eproc@br.yokogawa.com

E-mail: help.ymatmi@bh.yokogawa.com Facsimile: +973-17-336100

